


### **FOR LEASE**

## Dere Auto

9201 35TH AVE SW | SEATTLE, WA







### Features

Available Now

Current Use: Auto Mechanic Shop

Potential Use:

Fitness Training, Beer Hall, Storage, Redevelopment

Building Size: 3,131 SF

Lot Size: 5,278 SF (0.12 acres)

Asking Rate: \$5,000/month

plus NNNs

TIM CHIN

425.450.1119

tim.chin@kidder.com

**SUN CHOY** 

425.450.1128

sun.choy@kidder.com

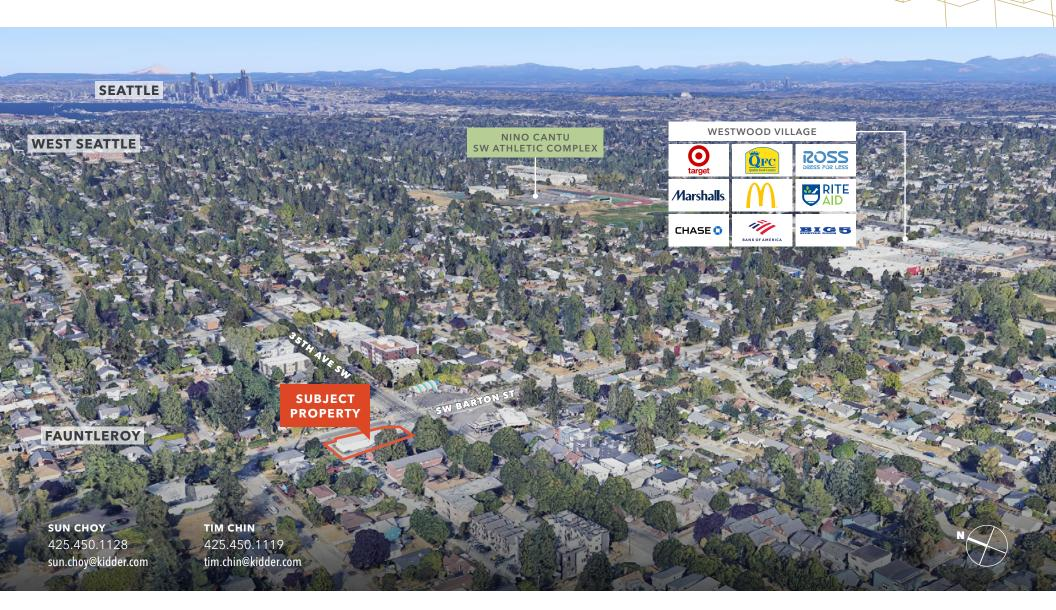




### **FOR LEASE**

## Dere Auto

9201 35TH AVE SW | SEATTLE, WA



#### KIDDER.COM

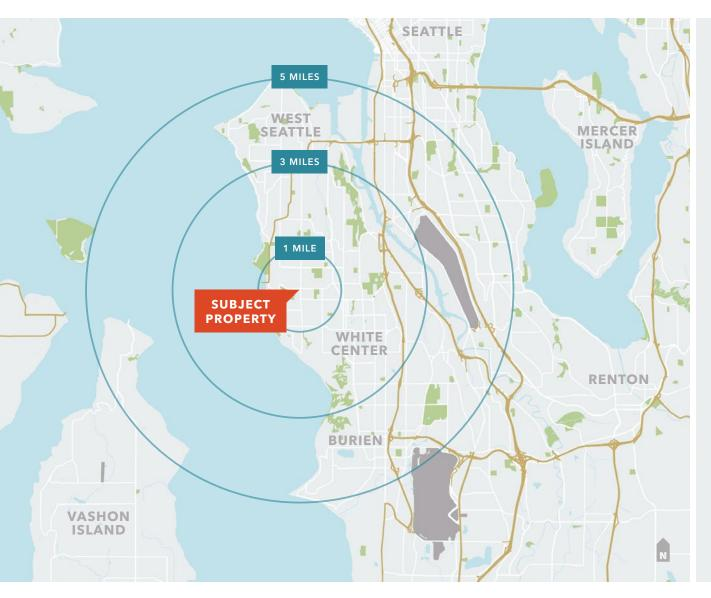
This information supplied herein is from sources we deem reliable. It is provided without any representation, warranty, or guarantee, expressed or implied as to its accuracy. Prospective Buyer or Tenant should conduct an independent investigation and verification of all matters deemed to be material, including, but not limited to, statements of income and expenses. Consult your attorney, accountant, or other professional advisor.



### **FOR LEASE**

## Dere Auto

9201 35TH AVE SW | SEATTLE, WA



# Demographics

	1 MILE	3 MILES	5 MILES
POPULATION			
POPULATION			
2022 Population	20,151	104,192	224,771
2027 Projection	20,551	110,386	237,226
Growth 2022-2027	0.4%	1.2%	1.1%
Median Age	39.6	37.9	38.5
HOUSEHOLDS			
202211	0 (40	40 / 57	00.004
2022 Households	8,648	42,657	88,994
2027 Projection	8,807	45,445	94,199
Growth 2021-2026	0.4%	1.3%	1.2%
Avg Household Size	2.3	2.4	2.5
HOUSEHOLD INCOME			
Median HH Income	\$104,132	\$93,721	\$92,097

#### KIDDER.COM

